

W A T E R
F R O N T
esidences

1 1 110 11 1



DUBAI

The definitive economic hub of the MENA region, Dubai draws the attention of the entire world. Its superior infrastructure and vibrant culture lends itself perfectly to hosting events like Expo 2020 with over 25 Mn visitors expected in the city over 6 months.



At Sobha we don't exceed international building standards we define them.

SOBHA



Over 5 decades of passion for craftmanship and excellence have come together to deliver a living experience that the real estate world has rarely seen. Whether its leading residential and commercial projects in India, working on design ventures for Middle Eastern royalties or developing a freehold community in the centre of Dubai.





SOBHA HARTLAND



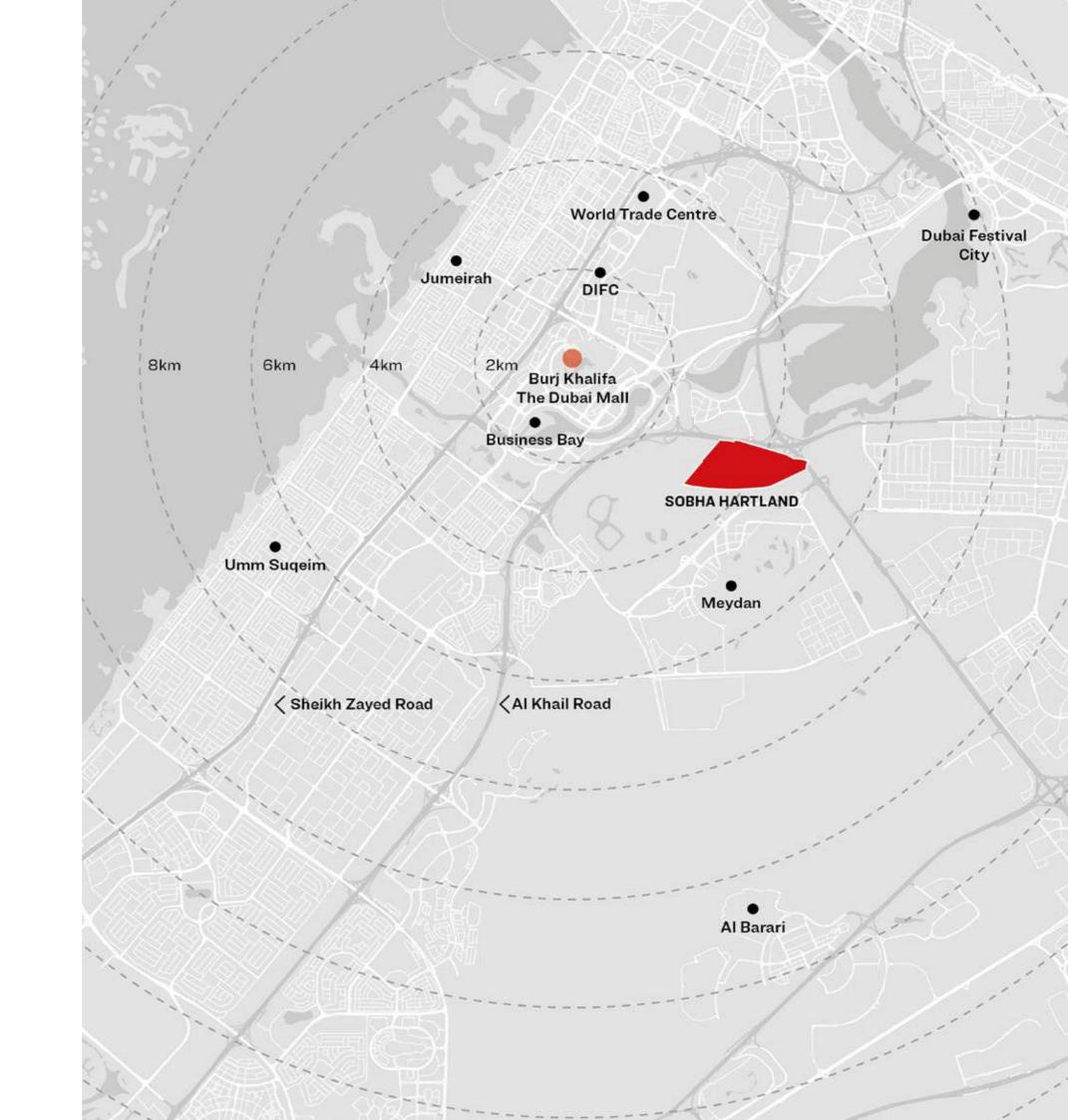
Living in an 8 Mn sq.ft. freehold community in the centre of Dubai, is a rare luxury. Being surrounded by 2.4mn sq. ft. of green and open spaces, is a rare luxury. Walking along a serene waterfront promenade dotted with cafes, is a rare luxury. Living in Sobha Hartland is a rare luxury.

LOCATION

When you're at Sobha Hartland, you're among 350 species of trees, yet within 3 kms from Downtown Dubai.

You're next to a 1.8 km boardwalk, yet just a short drive away from every major landmark in the city.

When we say that Sobha Hartland has redefined the concept of a city centre, it's not just another phrase, it's a reality coming to life every day.











Waves Grande continues the success story of the 1st tower with similar design principles, where the northwest facing apartments are oriented directly towards Downtown, while the south-eastern units face diagonally for an extended waterfront view.




12 — WAVES GRANDE

$\begin{array}{c} \text{BE DISTRACTED BY} \\ \\ VIEWS \\ \text{THAT NEVER CEASE TO AMAZE} \end{array}$

Waves Grande flanks the waterfront to create a clear line of sight as it's located right at the edge of the waterfront, while ensuring that the 1st tower continues to enjoy unobstructed views.

The Waves Towers come together at a similar dynamic angle which is in perfect harmony with the orientation of Sobha Hartland.







The Duplex units come with their own panoramic views of Downtown and the Waterfront that extend across every level of the South West end. The duplexes are perfectly stacked and feature double height living areas and balcony areas.



6 limited edition 2 bedroom apartments are available on the 1st and 2nd floor with excellent views of the well-established park for those craving green views every day.

Double height lobby adorns the entrance of the building and announce your presence to the world.





YOGA ZONE

Soothe your senses and relax with meditative yoga sessions while taking in the calm waterside views.






OUTDOOR BARBEQUE

One way to bond with your loved ones is over a barbeque with serene waterfront views.

swimming POOL

Beat the sun as you take a dip in the state-of-the-art swimming pool or work on those tan lines by the poolside, the choice is yours.





RIDS PLAY AREA

A specific area has been carved out for the youngsters in the family to play to their hearts' content.



WATERSIDE CAFÉS

Start your mornings with fresh coffee and eggs done the way you want or relax with sundowners as you wind up your day.



OUTDOOR CINEMA

Settle down on bean bags and catch the latest movie or look up at the stars and watch the world wind down with you at night, the choice is yours.

